Compilers and Formal Languages

Email: christian.urban at kcl.ac.uk

Office Hour: Fridays 12 – 14

Location: N7.07 (North Wing, Bush House)

Slides & Progs: KEATS

Pollev: https://pollev.com/cfltutoratki576

1 Introduction, Languages	6 While-Language
2 Regular Expressions, Derivatives	7 Compilation, JVM
3 Automata, Regular Languages	8 Compiling Functional Languages
4 Lexing, Tokenising	9 Optimisations
5 Grammars, Parsing	10 LLVM

The Fun Language

```
def fib(n) = if n == 0 then 0
             else if n == 1 then 1
             else fib(n - 1) + fib(n - 2);
def fact(n) = if n == 0 then 1 else n * fact(n - 1);
def ack(m, n) = if m == 0 then n + 1
                else if n == 0 then ack(m - 1, 1)
                else ack(m - 1, ack(m, n - 1));
def gcd(a, b) = if b == 0 then a else gcd(b, a % b);
```

Factorial

```
.method public static fact(I)I
.limit locals 1
.limit stack 6
  iload 0
  ldc 0
  if icmpne If else 0
  ldc 1
  goto If end 1
                             def fact(n) =
If else 0:
                                if n == 0 then 1
  iload 0
  iload 0
                                else n * fact(n - 1)
  1dc 1
  isub
   invokestatic fact/fact/fact(I)I
  imu1
If end 1:
  ireturn
.end method
```

```
.method public static facT(II)I Factorial
.limit locals 2
.limit stack 6
 iload 0
 1dc 0
 if_icmpne If else 2
 iload 1
 goto If end 3
If else 2:
                            def facT(n, acc) =
 iload 0
                               if n == 0 then acc
 ldc 1
                               else facT(n - 1, n * acc)
 isub
 iload 0
 iload 1
 imul
 invokestatic fact/fact/facT(II)I
If end 3:
 ireturn
.end method
```

```
.method public static facT(II)I
.limit locals 2
.limit stack 6
facT Start:
  iload 0
 1dc 0
  if icmpne If else 2
  iload 1
  goto If end 3
If else 2:
                        def facT(n, acc) =
  iload 0
 ldc 1
                           if n == 0 then acc
 isub
                           else facT(n - 1, n * acc);
  iload 0
  iload 1
  imul
  istore 1
  istore 0
  goto facT Start
If end 3:
```

Tail Recursion

A call to f(args) is usually compiled as

```
args onto stack
invokestatic .../f
```

Tail Recursion

A call to f(args) is usually compiled as

```
args onto stack
invokestatic .../f
```

A call is in tail position provided:

- if Bexp then Exp else Exp
- Exp ; Exp
- Exp op Exp then a call f(args) can be compiled as

```
prepare environment
jump to start of function
```

Tail Recursive Call

```
def compile expT(a: Exp, env: Mem, name: String): Instrs =
  case Call(n, args) => if (name == n)
    val stores =
      args.zipWithIndex.map { case (x, y) => i"istore $y" }
    args.map(a => compile expT(a, env, "")).mkString ++
    stores.reverse.mkString ++
    i"goto ${n} Start"
  } else {
    val is = "I" * args.length
    args.map(a => compile_expT(a, env, "")).mkString ++
    i"invokestatic XXX/XXX/${n}(${is})I"
```

???



87681 FG 3E CE 6A 80 AD 76 80 30 87161 80 72 80 AO 77 80 80 73 87 87181 80 20 40 80 73 87 87 83 87 \$2500 FF SC ES TO SE SC TO 400 ES SC TO 400 58 COMPUTE December 1985

Opcodes

```
84CØ: 8E 18 7D 51
84C8:
      C9 8A 98 12 E9
84DØ:
               ØA FE
84D8:
B4EØ:
         AD
            4D
               BE
                  89
                     BØ
84E8:
      BE BD 4D BE 20 4A B5 A9 BE
84FØ:
      16 85 FC A9 8C 85 FD A9 CØ
84F8: 00 8D 6D 8D A9 15 8D 6E 17
```

Peephole Optimisations

ldc: iconst_0 ...iconst_5

bipush *n* where -128 < n <= 128

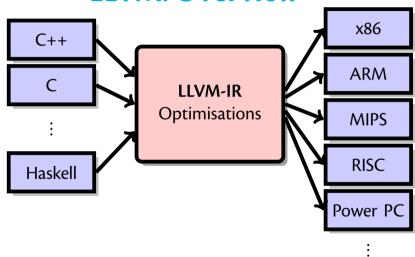
iload: iload_0 ...iload_3

istore: istore_0 ...istore_3

LLVM

- Chris Lattner, Vikram Adve (started in 2000)
- Apple hired Lattner in 2006
- modular architecture, LLVM-IR
- lli and llc

LLVM: Overview



LLVM-IR

```
define i32 @fact (i32 %n) {
   %tmp 19 = icmp eq i32 %n, 0
   br i1 %tmp 19, label %if br 23, label %else br 24
if br 23:
   ret i32 1
else br 24:
   %tmp 21 = sub i32 %n, 1
   %tmp 22 = call i32 @fact (i32 %tmp 21)
   %tmp 20 = mul i32 %n, %tmp 22
   ret i32 %tmp 20
                                    def fact(n) =
                                      if n == 0 then 1
                                      else n * fact(n - 1)
```

LLVM Types

```
boolean i1
         i8
byte
short
        i16
char
         i16
         i32
integer
long
         i64
float
        float
double
        double
*
         pointer to
**
         pointer to a pointer to
         arrays of
```

LLVM-IR Instructions

```
icmp eq i32 %x, %y ; for equal
icmp sle i32 %x, %y ; signed less or equal
icmp slt i32 %x, %y ; signed less than
icmp ult i32 %x, %y ; unsigned less than
%var = call i32 @foo(...args...)
```

SSA Format

$$(1+a)+(3+(b*5))$$

```
tmp0 = add 1 a
tmp1 = mul b 5
tmp2 = add 3 tmp1
tmp3 = add tmp0 tmp2
```

Static Single Assignment

Abstract Syntax Trees

```
// Fun language (expressions)
abstract class Exp
abstract class BExp
case class Call(name: String, args: List[Exp]) extends Exp
case class If(a: BExp, e1: Exp, e2: Exp) extends Exp
case class Write(e: Exp) extends Exp
case class Var(s: String) extends Exp
case class Num(i: Int) extends Exp
case class Aop(o: String, a1: Exp, a2: Exp) extends Exp
case class Sequence(e1: Exp, e2: Exp) extends Exp
case class Bop(o: String, a1: Exp, a2: Exp) extends BExp
```

K-(Intermediate)Language

```
abstract class KExp
abstract class KVal
// K-Values
case class KVar(s: String) extends KVal
case class KNum(i: Int) extends KVal
case class Kop(o: String, v1: KVal, v2: KVal) extends KVal
case class KCall(o: String, vrs: List[KVal]) extends KVal
case class KWrite(v: KVal) extends KVal
// K-Expressions
case class KIf(x1: String, e1: KExp, e2: KExp) extends KExp
case class KLet(x: String, v: KVal, e: KExp) extends KExp
case class KReturn(v: KVal) extends KExp
```

KLet

```
tmp0 = add 1 a
tmp1 = mul b 5
tmp2 = add 3 tmp1
tmp3 = add tmp0 tmp2
```

```
KLet tmp0 , add 1 a in
KLet tmp1 , mul b 5 in
KLet tmp2 , add 3 tmp1 in
KLet tmp3 , add tmp0 tmp2 in
...
```

case class KLet(x: String, e1: KVal, e2: KExp)

KLet

```
tmp0 = add 1 a
tmp1 = mul b 5
tmp2 = add 3 tmp1
tmp3 = add tmp0 tmp2
  let tmp0 = add 1 a in
   let tmp1 = mul b 5 in
    let tmp2 = add 3 tmp1 in
     let tmp3 = add tmp0 tmp2 in
      . . .
```

case class KLet(x: String, e1: KVal, e2: KExp)

```
def CPS(e: Exp)(k: KVal => KExp) : KExp =
  e match { ... }
```

the continuation k can be thought of:

```
let tmp0 = add 1 a in
let tmp1 = mul □ 5 in
let tmp2 = add 3 tmp1 in
let tmp3 = add tmp0 tmp2 in
   KReturn tmp3
```

```
def CPS(e: Exp)(k: KVal => KExp) : KExp =
    e match {
        case Var(s) => k(KVar(s))
        case Num(i) => k(KNum(i))
        ...
}
```

```
let tmp0 = add 1 a in
let tmp1 = mul □ 5 in
let tmp2 = add 3 tmp1 in
let tmp3 = add tmp0 tmp2 in
   KReturn tmp3
```

```
def CPS(e: Exp)(k: KVal => KExp) : KExp = e match {
  case Aop(o, e1, e2) \Rightarrow {
    val z = Fresh("tmp")
    CPS(e1)(y1 \Rightarrow
       CPS(e2)(y2 \Rightarrow
                  KLet(z, Kop(o, y1, y2), k(KVar(z))))
  } ...
                   let z = op \square_{v_1} \square_{v_2}
                   let tmp0 = add 1 a in
                   let tmp1 = mul \( \mathbb{Z} \) 5 in
                   let tmp2 = add 3 tmp1 in
                   let tmp3 = add tmp0 tmp2 in
                      KReturn tmp3
```

```
def CPS(e: Exp)(k: KVal => KExp) : KExp =
    e match {
    case Sequence(e1, e2) =>
        CPS(e1)(_ => CPS(e2)(y2 => k(y2)))
    ...
}
```

```
def CPS(e: Exp)(k: KVal => KExp) : KExp =
  e match {
    . . .
    case If(Bop(o, b1, b2), e1, e2) => {
      val z = Fresh("tmp")
      CPS(b1)(v1 \Rightarrow
         CPS(b2)(y2 \Rightarrow
           KLet(z, Kop(o, y1, y2),
                  KIf(z, CPS(e1)(k), CPS(e2)(k))))
```

The Basic Language, 1980+

```
5 LET S = 0
10 INPUT V
20 PRINT "Input number"
30 IF N = 0 THEN GOTO 99
40 FOR I = 1 TO N
45 LET S = S + V(I)
50 NEXT I
60 PRINT S/N
70 GOTO 5
99 END
```

"Spaghetti Code"

Target Specific ASM

```
1lc -march=x86-64 fact.ll
1lc -march=arm fact.ll
```

Intel: xorl %eax, %eax

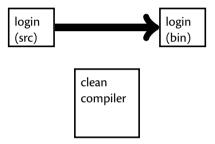
ARM: mov pc, lr

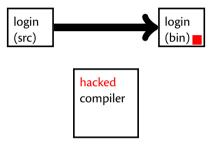
Using a compiler, how can you mount the perfect attack against a system?

What is a perfect attack?

- 1. you can potentially completely take over a target system
- 2. your attack is (nearly) undetectable
- 3. the victim has (almost) no chance to recover

clean compiler



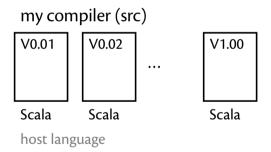


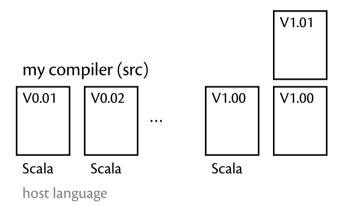
my compiler (src)

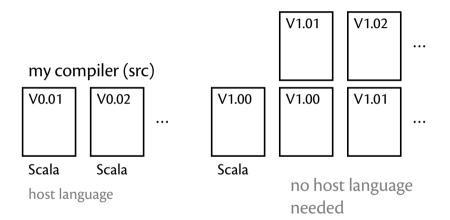
V0.01

Scala

host language







Hacking Compilers



Ken Thompson Turing Award, 1983

Ken Thompson showed how to hide a Trojan Horse in a compiler without leaving any traces in the source code.

No amount of source level verification will protect you from such Thompson-hacks.

Hacking Compilers



Ken Thompson Turing Award, 198



- 1) Assume you ship the compiler as binary and also with sources.
- 2) Make the compiler aware when it compiles itself.
- 3) Add the Trojan horse.
- 4) Compile.
- 5) Delete Trojan horse from the sources of the compiler.
- 6) Go on holiday for the rest of your life. ;o)

a Trong any

on will acks.

Hacking Compilers



Ken Thompson Turing Award, 1983

Ken Thompson showed how to hide a Trojan Horse in a compiler without leaving any traces in the source code.

No amount of source level verification will protect you from such Thompson-hacks.

Dijkstra on Testing

"Program testing can be a very effective way to show the presence of bugs, but it is hopelessly inadequate for showing their absence."

What is good about compilers: the either seem to work, or go horribly wrong (most of the time).

Proving Programs to be Correct

Theorem: There are infinitely many prime numbers.

Proof ...

similarly

Theorem: The program is doing what it is supposed to be doing.

Long, long proof ...

This can be a gigantic proof. The only hope is to have help from the computer. 'Program' is here to be understood to be quite general (compiler, OS, ...).

Can This Be Done?

- in 2008, verification of a small C-compiler
 - "if my input program has a certain behaviour, then the compiled machine code has the same behaviour"
 - is as good as gcc -01, but much, much less buggy



Fuzzy Testing C-Compilers

- tested GCC, LLVM and others by randomly generating C-programs
- found more than 300 bugs in GCC and also many in LLVM (some of them highest-level critical)
- about CompCert:

"The striking thing about our CompCert results is that the middle-end bugs we found in all other compilers are absent. As of early 2011, the under-development version of CompCert is the only compiler we have tested for which Csmith cannot find wrong-code errors. This is not for lack of trying: we have devoted about six CPU-years to the task."

Next Week

- Revision Lecture
- How many strings are in $L(a^*)$?

Next Week

- Revision Lecture
- How many strings are in $L(a^*)$?
- How many strings are in $L((a + b)^*)$? Are there more than in $L(a^*)$?

Random Email

I would like to ask a question regarding CW4. When I run my file, I can see the output display in fib.j but I'm receiving the Java.lang. Verifyerror. What might be causing this error?

Error: Unable to initialize main class fib.fib Caused by: java.lang.VerifyError: (class: fib/fib, method: main signature: ([Ljava/lang/String;)V) Illegal type in constant pool

Send some running code!!!!!

And and Or

Break